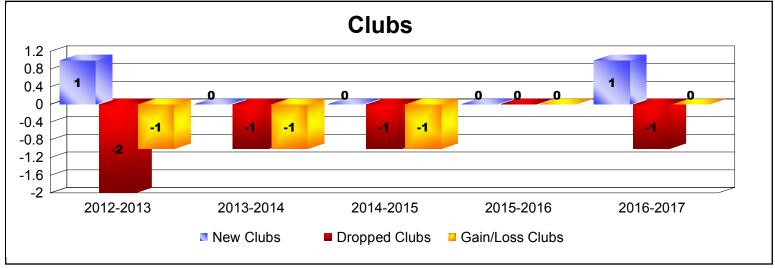
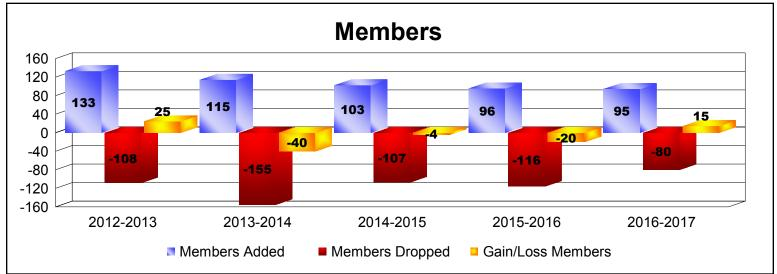
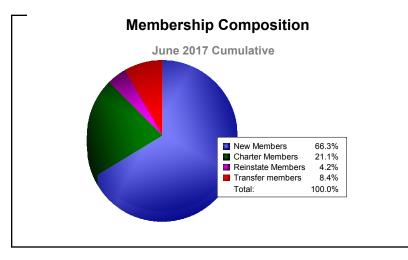
District 14 B

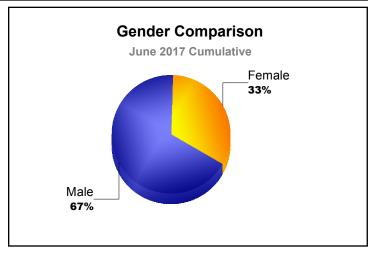
As of June 2017 Cumulative

Year	New Clubs	Dropped Clubs	Gain/ Loss Clubs	New Members	Charter Members	Reinstate Members	Transfer Members	Total Member Added	Total Members Dropped	Gain/ Loss Members
2012-2013	1	-2	-1	88	35	3	7	133	-108	25
2013-2014	0	-1	-1	79	3	31	2	115	-155	-40
2014-2015	0	-1	-1	95	0	2	6	103	-107	-4
2015-2016	0	0	0	84	0	4	8	96	-116	-20
2016-2017	1	-1	0	63	20	4	8	95	-80	15
Average	0	-1	-1	82	12	9	6	108	-113	-5









MBR0065 Page 1 of 1 7/21/2017 12:52:36PM